Growth rate of farmed Mangrove oysters (*Magallana bilineata*) at Laucala Bay, Suva, Fiji

Melody S. Vanukon¹, Jasha Dehm^{1,2}, Timothy Pickering³, Moape Y. Kania⁴, Ciro Rico⁵, Chinthaka Hewavitharane^{3*}

¹School of Agriculture, Geography, Environment, Ocean, and Natural Science, Laucala Campus, University of the South Pacific, Suva, Fiji.

²Pacific Centre for Environment & Sustainable Development, University of the South Pacific, Suva, Fiji.
³Fisheries Aquaculture and Marine Ecosystems (FAME) Division/Division Pêche, Aquaculture et Ecosystèmes Marins, Pacific Community (SPC) | Communauté du Pacifique, Nabua, Suva, Fiji.
⁴Ministry of Fisheries and Forestry, Lami, Suva, Fiji.

⁵Instituto de Ciencias Marinas de Andalucía (ICMAN) | Consejo Superior de Investigaciones Científicas (CSIC) | Campus Universitario Rio San Pedro, Puerto Real, Spain.

*Corresponding author: chinthakah@spc.int

Submitted: 14 August 2023 Revised: 1 September 2023 Accepted: 29 September 2023 Publish: 28 October 2023

ABSTRACT

The cultivation of oysters has a significant historical background in the South Pacific region. The cultivation of pearls has been a significant source of livelihood for numerous island nations. Despite the significant cultural, dietary, and subsistence value of bivalve molluscs among Pacific Islanders, there has been limited advancement in the aquaculture of edible oysters in the region. To enable a comprehensive assessment of the viability of cultivating edible oysters in Fiji, an estimation was conducted pertaining to the growth rate of mangrove oysters *Magallana bilineata*. A total of 105 oyster spat were cultured in Laucala Bay, Suva, Fiji, over the course of one year, from January 25th, 2021, to January 26th, 2022. The investigation documented exponential growth in oysters, with measurements of 87.3 \pm 1.0 mm in length, 67.4 \pm 0.7 mm in width, 49.8 \pm 0.6 mm in depth, and 104.90 \pm 22.6 g in weight. The findings of the study indicated the occurrence of positive isometric growth in relation to weight, length, width, and depth. The observed survival rate was 94%. The growth rates observed in oyster farming in Fiji exhibit similarities to those documented in other geographical locations, thereby providing a favourable indication for the progress of oyster aquaculture in the region.

Keywords: Growth rate, Oyster, Fiji. Magallana bilineata

INTRODUCTION

The aquaculture-based cultivation of edible substantial oysters holds economic significance, with a valuation of USD 34.6 billion in the year 2020. According to the 2022 report by the Food and Agriculture Organisation (FAO), the prevailing species in this context are Crassostrea gigas and C. virginica, which belong to the temperate category. Based on the 2019 report published by FAO, it is evident that the production of tropical species constitutes approximately 1% of the overall production. Nevertheless, due to their accelerated growth rates and the wider variety of species that are deemed suitable for cultivation, there is a growing inclination towards utilising tropical rock oysters in aquaculture, as indicated by the research findings of Nowland et al. (2019).

The cultivation of tropical edible oysters through aquaculture has been implemented globally, with notable examples including Brazil (Maccacchero et al., 2007), Taiwan (Huang & Lee, 2014), Vietnam (Pierce & O'Connor, 2014), Colombia (Cassis et al., 2011) and Australia (Nell, 2001). The Pacific Island Countries and Territories (PICTs) have a significant historical heritage in the cultivation of ornamental oysters,



October 2023 Vol 8 (2): 74-82

particularly mabe (half-pearl) and pearl varieties. Nevertheless, the development of the edible oyster cultivation industry is still in its early stages, with its current cultivation limited to small-scale livelihood projects in Fiji and the Northern Marianas.

According to a report by Vereivalu (1989), the establishment of oyster cultivation in Fiji's aquaculture sector 1969 commenced in through а government-led endeavour supported by FAO. The communities chose not to maintain their aquaculture endeavours, but rather persisted in the traditional practices of gleaning oysters from natural stocks. In Fiji, there has been a recent upswing in the level of oyster fishing activity. This can be ascribed to two primary factors: a noticeable escalation in demand within the local market and a corresponding elevation in the cost of living. The presence of these drivers has generated a renewed sense of enthusiasm within communities. prompting increased engagement in the practice of oyster fishing. In 2018, the Women's Group of Muanaira, Vutia, in partnership with the Fijian Ministry of Fisheries and the Pacific Community, commenced the establishment of an oyster farm. The primary objective of this initiative was to improve the quantity, quality, and ease of access for oyster harvesting. The selected site was located in close proximity to the oyster which under fishery, was the management of the women themselves.

The fishery was situated in the periphery of a bay on Laucala Island, Viti Levu. In order to enhance the evaluation of oyster farming, it is essential to possess a comprehensive understanding of growth rates. This knowledge serves as a fundamental prerequisite for conducting technical and economic feasibility assessments of oyster aquaculture. The primary objective of the current investigation was to assess the growth patterns of *Magallana bilineata* oysters, specifically from the initial collection of spat to the final stage of harvest. A total of 105 oysters were cultivated at Laucala Island, Suva, Fiji for the intended objective.

MATERIALS AND METHODS Study site

In oyster farming, the oysters were caught as spat and raised until they were ready for harvesting. This was done in a bay on the island of Laucala, which belongs to the fishing rights of Vutia in the province of Rewa, Fiji (Figure 1). Laucala Island is a part of the Rewa River delta, which is considered the largest river/delta system in Fiji. Other including waterways, creeks and stormwater channels, feed into Laucala Bav from the Suva Peninsula. Collectively, these water channels facilitate the transport of significant amounts of water and terrigenous sediments consisting of silt and clay for eventual deposition in Laucala Bay. The experimental site was chosen in an elongated, shallow bay (~0.5 m at low tide, ~1.2 m at high tide) at the southwestern end of the island, where oyster fishing is practised. The coordinates of the study site are 18°09'16''S -178°31'03''E.

Study species

According to Kinch et al. (2019), the morphometric analysis conducted determined the presence of two distinct species within the oysters obtained and marketed by the Women's Group of Muanaira. The identified species were



Saccostrea mordax and Magallana bilineata. The first of the two species, S. mordax, is categorised as an indigenous oyster species. The observed characteristics of this species generally include a smaller size and the presence of a white abductor muscle scar. In contrast, the second species, M. bilineata, is classified as an introduced species.

The aforementioned species is recognised for its ability to attain larger sizes and exhibits a distinct black abductor muscle scar. Based on the findings of the 2019 report by the Pacific Community, it was observed that M. bilineata accounted for approximately 40% of the oyster population surveyed in Fiji. The introduction of this species to Fiji can be traced back to the 1970s, when it was originally brought from the Philippines. The study area is home to both oyster species, which in their natural habitat grow on mangrove roots and other forms of hard substrate. The oysters cultured in this study were morphologically identified as М. bilineata (Kinch et al., 2019). One hundred and five oysters were collected from spat collectors consisting of PVC plastic strips attached with wires to

wooden racks in Vutia Bay. The oyster spat was allocated to one of three plastic grow-out baskets with a mesh size of 15 x 15 mm and a size of 150 x 500 mm. Each basket was initially stocked with 35 oysters. The baskets were attached to rebar stakes and underwent a 12-month culture period from 25 January 2021 to 26 January 2022.

Data collection and analysis

As in the study conducted by Piyathilaka et al. (2012), a monthly sampling of twenty oysters was performed from each of the three growout baskets. The oysters were randomly selected, and their shell length, shell width, and shell depth were measured using a Vernier calliper. Additionally, the shell body weight was measured using a portable electronic balance with a precision of 0.01g. Physico-chemical parameters of water at the farm site were recorded using HOBO data loggers (U24-002-C and MX2501). Water parameters including temperature, salinity and pH were monitored every six hours for the entire duration of the grow out cycle.

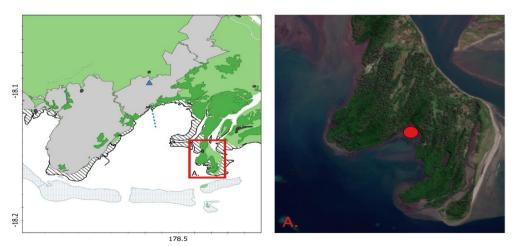


Figure 1. Map of Viti Levu, Fiji showing Laucala Island. The point A represents the study site where oysters are farmed.



The current investigation involved the determination of the instantaneous growth rates of shell length, shell width, shell depth, and body weight, along with the assessment of mortality rates. The formulae utilised for these calculations were previously described in Cassis et al. (2011). The calculation of the annual mortality rate was derived from the initial number of ovsters stocked and the subsequent count of deceased oysters per basket. The analytical and computational procedures were executed utilising Microsoft Excel 2016. The data is reported in terms of mean ± standard deviation (mean \pm SD).

RESULTS

In January 2021, oyster spat were placed into grow out baskets and were

found to have an average shell length (SL) of 45.40 ± 0.63 mm, an average shell width (SW) of 38.30 ± 0.66 mm, an average shell depth (SD) of 11.20 ± 0.23 mm, and an average body weight (BW) of 11.75 ± 3.45 g (Table 1). The average dimensions of the oysters in January 2022 were as follows: SL (shell length) measured 87.30 ± 1.04 mm, SW (shell width) measured 67.40 ± 0.67 mm, SD (shell depth) measured 49.80 ± 0.61 mm, and BW (body weight) measured 104.94 \pm 22.55 g. The study computed the instantaneous growth rates for a 12month period, which were as follows: SL: 0.11 mm/day, SW: 0.08 mm/day, SD: 0.11 mm/day, and BW: 0.25 g/day, (Figure 2 and 3). Throughout the course of this study, the yearly rate of mortality was recorded at 6%.

Table 1. Average length (mm) \pm SD, width (mm) \pm SD, depth (mm) \pm SD and weight (g) \pm SD of cultured oysters (*M. bilineata*) in Laucala Island, Suva, Fiji.

Month/No. samples		Length (mm)	Width (mm)	Depth (mm)	Weight (g)
Jan-21	Jan-21 Range		30 - 59	7 - 18	5.2 - 23.3
Initial measurement Mean \pm SD n = 60		45.40 ± 0.6	38.30 ± 0.7	11.20 ± 0.2	11.80 ± 3.5
Jan-22 Final measurements n = 60	Range Mean ± SD	66 - 120 87.30 ± 1	54 - 82 67.40 ± 0.70	$\begin{array}{c} 34 - 63 \\ 49.80 \pm 0.60 \end{array}$	66.10 - 159.4 104.90 ± 22.60
Instantaneous growth	Range	0.01 - 0.24	0.03 - 0.65	-0.01 - 0.01	0.10 - 0.62
rate	$Mean \pm SD$	0.11 ± 0.6	013 ± 0.6	0.11 ± 0.2	0.33 ± 1.5

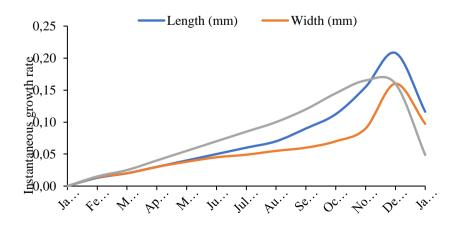




Figure 2. Mean growth rate of oysters (*M. bilineata*) in length (mm), width (mm) and depth (mm) in Vutia, Laucala Bay, Suva, Fiji.

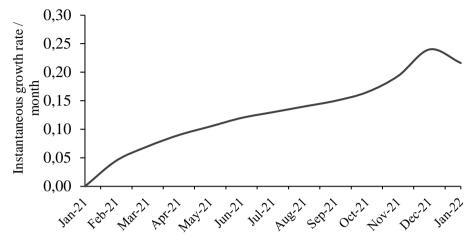


Figure 3. Mean growth rate of oysters (M. bilineata) in weight (g) in Laucala island, Suva, Fiji

Physicochemical parameters of the water for the 12 months of culture at the farm site ranged between 24.5 - 34.8 °C for temperature, 1.8 - 25 PSU for salinity and 6.6 - 8.4 for pH with an average of 28.0 ± 0.6 °C, 16.4 ± 0.2 PSU and 8.1 ± 0.2 for temperature, salinity, and pH respectively.

DISCUSSION

This study represents the initial assessment of the growth rates observed in edible oysters (*M. bilineata*) within an established culture system located in Fiji. Throughout the duration of the 12-month culture period, a noticeable rise in the mean oyster shell length and body weight was observed. Specifically, the measurements increased from an initial value of 45.4 \pm 0.63 mm and 11.75 \pm 3.45 g to a final value of 87.30 ± 1.04 mm and 104.94 ± 22.55 g, respectively. The study mentioned in this context plays a vital role in assessing the feasibility of developing an edible oyster aquaculture industry in Fiji, as well as in other Pacific Island Countries and Territories (PICTs) that have similar species and environmental conditions. The current study aims to conduct a comparative analysis of the growth rates of *M. bilineata*, the species under investigation, with those of other commercially exploited oyster species found globally. The results indicate that the species, techniques, and culture conditions utilised at the Fiji site have the potential to achieve growth rates that are similar to those observed in wellestablished aquaculture ovster industries. The average growth rate of oysters in this study exceeds the reported values of eight out of the 17 studies presented in Table 2 and is comparable to six of these papers. Only three of the additional research studies demonstrate growth rates that exceed those of the ovsters recorded in this investigation. Specifically, Graham et al. (2020); Góngora-Gómez et al. (2017); and Lodeiros et al. (2018) report growth rates in shell length ranging from 92 to 112 mm in the edible oyster C. gigas in Italy, USA, and Ecuador over a 12-month period.



Species	Country	Growth Rates				12 months approximate	
		Shell Length	Body Weight	Period (months)	Source	Shell Length	Body Weight
O. edulis	France	(mm) 20 – 30	(g)	21	Robert et al.	(mm) ~ 11-17	(g)
O. eaulis			10		(1991)		~ 5.7
	England	60	-	24-60	Richardson et al.	~ 17	-
	Germany	16.70-	-	7	(1993)	~ 28 -52	-
		30.80	6.50	5	Pogoda et al.	-	~ 15.6
	USA	-			(2011)		
					Mann (1979)		
С.	USA	13.88	-	4	Thomas et al.	~ 41	-
virginica	USA	21 - 44	-	27	(2019)	~ 9 - 19	-
0	USA	22.2 –	-	12	Grizzle et al.	~ 22 - 28	_
		27.9			(2017)		
					Loosanoff &		
~ .	~			_	Nomejko (1955)		
C. gigas	Germany	6.1 –	-	7	Pogoda et al.	~ 10 - 47	-
		27.6	61.4 –	12	(2011)	~ 38 - 51	-
	France	38.6 -	88.1	12	Gangnery et al.	~ 35 - 53	-
		51.5	-	6	(2003) Diederich (2006)	~ 92	~ 108
	Germany	35 - 53	54.10	5	Graham et al.	~ 46	-
	Italy	46	-	12	(2020)	~ 112	-
	Malaysia	19.23	-	7	Yoo & Ryu	~ 92 -	-
	USA	112.57	-		(1982)	107	
	Ecuador	54.3 –			Góngora-Gómez		
		62.8			et al. (2017)		
					Lodeiros et al.		
					(2018)		
O. angasi	Australia	7 - 28	35.4 -	12	Mitchell et al.	~ 7 – 28	~35 - 57
			57.8		(2000)		
<i>S</i> .	India	3.68 -	-	9	Bhattacharyya et	~4 - 6	-
cucullata		4.65			al. (2010)		
С.	Philippine	5.69 -	8.26 -	7	Lebata-Ramos et	~9 -12	~ 14 -
iredalei	rr	6.88	8.85		al. (2021)		14.5

Table 2. Growth rates of commonly cultured edible oysters from around the world.

In a similar vein, the study conducted over a period of 12 months revealed that the mortality rate of oysters fell within the lower spectrum of mortality rates documented in previous studies conducted well-established at international farms (Table 2). According to the findings of our research, it is evident that M. bilineata demonstrates a notable capacity to withstand abiotic factors, coupled with a comparatively diminished incidence of mortality. M. bilineata is a tropical oyster species with

excellent potential for aquaculture due to its sweet flavour, rapid growth, and marketability. It is easy to farm and manage, making it attractive for seafood production.

However, more research on its population dynamics is needed for sustainable stock management (Doinsing & Ransangan, 2022). The oysters' survivability is minimally affected by the inherent variations in environmental factors, including tides, salinity, temperature, and pH. The water quality parameters are critical factors to consider Temperature in ovster culture. fluctuations can influence metabolic growth patterns, while rates and in salinity can impact variations osmoregulation and physiological wellbeing. Additionally, the pH range plays a significant role in shell development for oysters (Yang & Min. 2019). Acidification was evident as the data loggers recorded pH values as low as 6.6. Understanding these water quality conditions is essential for assessing their influence on oyster growth and overall aquaculture success. However, it was observed that there were numerous fouling organisms, including crabs, algae, tube worms, and limpets, present on and inside the grow-out baskets.

The collective mortality rate can be ascribed to these organisms, alongside the inherent mortality of vulnerable individuals and the manipulation of spat. It is recommended that further investigation be undertaken to accurately ascertain the influence of these factors on the growth and sustainability of oyster populations in Fiji. This study presents the primary published baseline data regarding the growth and mortality rates of cultured mangrove oysters in Fiji. The results achieved by the Women's Group of Muanaira, in relation to the species studied, geographical distribution, and research methods employed, bear resemblance to those observed in commercial oyster aquaculture across different regions worldwide.

The evaluation of growth and mortality rates in an aquaculture farm cultivating edible oysters in Fiji demonstrates promising prospects for its sustainability, thereby potentially enabling its expansion into additional geographical areas. Additional research is necessary to address various areas of limited understanding, such as the assessment of the industry's value chain, the establishment of a sustainable market, the identification of patterns and hotspots for oyster spat recruitment, the implementation of measures to ensure food safety, and the determination of the nutritional composition.

Data availability:

The data sets generated and/or analysed during the current study are available from the corresponding author on reasonable request.

Conflict of interest

The authors declare that they have no conflicts of interest.

Declaration of Funding

This work was funded by the University of the South Pacific (F3318-FST15-71502-001) and the Pacific Community (SPC).

ACKNOWLEDGEMENT

We would like to thank to the Ministry of Fisheries and Forestry of the Government of Fiji and the Vanua of Vutia in Rewa for facilitating sampling on Laucala Island. I am so grateful to Jovcinette, Sabrina, Brandon. Arti. Sitiveni, Joyline, Ricco, Rhoniba. Unsworth, Cynthia, Alex, Anastashia, Angela, Lorine, Belinda, Iven, Jacinta, Esther, Claude, Jeffsson, Maltali, Jauncey, Diana and Felicity for their help and time in collecting samples and assisting in various aspects of research.

REFERENCES

- Bhattacharyya, S. B., Panigrahi, A., Mitra, A., & Mukherjee, J. 2010. Effect of physicochemical variables on the growth and condition index of the rock oyster, *Saccostrea cucullata* (Born) in the Sundarbans, India. *Indian Journal of Fisheries*, 57:13–17.
- Cassis, D., Pearce, C. M., & Maldonado, M. T. 2011. Effects of the environment and culture depth on growth and mortality in juvenile Pacific oysters in the Strait of Georgia, British Columbia.

Aquaculture Environment Interactions, 1:259–274.

- Diederich, S. 2006. High survival and growth rates of introduced Pacific oysters may cause restrictions on habitat use by native mussels in the Wadden Sea. *Journal of Experimental Marine Biology and Ecology*, 328(2): 211– 227.
- Doinsing, J. W. & Ransangan, J. 2022. Population dynamics of the tropical oyster *Magallana bilineata* (Mollusca, Bivalvia, Ostreidae) in Mengkabong Bay, Tuaran, Malaysia. Aquaculture and Fisheries. <u>https://doi.org/10.1016/j.aaf.2022.04.</u> <u>005</u>
- FAO. 2019. Fisheries and aquaculture statisticsglobal aqua-culture production 1950-2017 (FishStatJ). Rome: FAO Fisheries and Aquaculture Department.
- FAO. 2022. The State of World Fisheries and Aquaculture 2022. Towards Blue Transformation. Rome, FAO. 266. https://doi.org/10.4060/cc0461enbha.
- Gangnery, A., Chabirand, J.-M., Lagarde, F., le Gall, P., Oheix, J., Bacher, C., & Buestel, D. 2003. Growth model of the Pacific oyster, *Crassostrea gigas*, cultured in Thau Lagoon (Méditerranée, France). *Aquaculture*, 215(1): 267–290.
- Góngora-Gómez, A., Aragon-Noriega, E., Orozco, A., & Villanueva-Fonseca, B. 2017. Modelling the individual growth of the Pacific oyster *Crassostrea gigas* cultivated in the Gulf of California using the von Bertalanffy model. *Revista de Biología Marina y Oceanografía*, 52: 181–185.
- Graham, P., Brundu, G., Scolamacchia, M., Giglioli, A., Addis, P., Artioli, Y., Telfer, T., & Carboni, S. 2020. Improving Pacific oyster (*Crassostrea gigas*, Thunberg, 1793) production in Mediterranean coastal lagoons: Validation of the growth model "ShellSIM" on traditional and novel

farming methods. *Aquaculture*, *516*: 734612.

- Grizzle, R. E., Ward, K. M., Peter, C. R., Cantwell, M., Katz, D., & Sullivan, J. 2017. Growth, morphometrics, and nutrient content of farmed eastern oysters, *Crassostrea virginica* (Gmelin), in New Hampshire, USA. *Aquaculture Research*, 48(4): 1525– 1537.
- Huang, J. F., & Lee, J. M. 2014. Production economics and profitability analysis of horizontal rack culture and horizontal rack culture coupled with raft-string culture methods: a case study of Pacific oyster (*Crassostrea* gigas) farming in Chiayi and Yunlin Counties, Taiwan. *Aquaculture International*, 22(3): 1131–1147.
- Kinch, J., Yabakiva, M., Waqainabete, P., Nalasi, U., Pickering, T., Ravunamoce, P., & Romeo, A. 2019. Exploring the market potential for Fiji's Rewa River oysters. SPC Fisheries Newsletter, 160: 48–54.
- Lebata-Ramos, Ma. J. H. L., Dionela, C. S., Novilla, S. R. M., Sibonga, R. C., Solis, E. F. D., & Mediavilla, J. P. 2021. Growth and survival of oyster *Crassostrea iredalei* (Faustino, 1932): A comparison of wild and hatcherybred spat in grow-out culture. *Aquaculture*, 534: 736310.
- Lodeiros, C., Rodríguez-Pesantes, D., Márquez, A., Revilla, J., Chávez-Villalba, J., & Sonnenholzner, S. 2018. Suspended cultivation of the Pacific oyster *Crassostrea gigas* in the Eastern Tropical Pacific. *Aquaculture International*, 26(1): 337–347.
- Loosanoff, V. L., & Nomejko, C. A. 1955. Growth of Oysters with Damaged Shell-Edges. *Biological Bulletin*, 108(2): 151–159.
- Maccacchero, G., Ferreira, J., & Guzenski, J. 2007. Influence of stocking density and culture management on growth and mortality of the mangrove native oyster Crassostrea sp. in southern Brazil. *Biotemas*, 20(3): 47–53.



- Mann, R. 1979. Some biochemical and physiological aspects of growth and gametogenesis in *Crassostrea gigas* and *Ostrea edulis* grown at sustained elevated temperatures. Journal of the Marine Biological Association of the United Kingdom, 59(1): 95–110.
- Mitchell, I. M., Crawford, C. M., & Rushton, M. J. 2000. Flat oyster (*Ostrea angasi*) growth and survival rates at Georges Bay, Tasmania (Australia). *Aquaculture*, 191(4): 309–321.
- Muthiah, P., RajapandLan, M. E., Ramadoss, K., Appukuttan, K. K., & Velayudhan, T. S. 2000. The edible oyster culture. In *Marine Fisheries Research and Management CMFRI, Kochi.* <u>http://eprints.cmfri.org.in/4327/1/53.p</u> <u>df</u>.
- Nell, J. A. 2001. The history of oyster farming in Australia. *Marine Fisheries Review*, 63(3): 14–25.
- Nowland, S. J., O'Connor, W. A., Osborne, W. J., & Southgate, P. C. 2019. Current Status and Potential of Tropical Rock Oyster Aquaculture. *Reviews in Fisheries Science & Aquaculture*, 28(1): 57–70.
- Pierce, J., & O'Connor, W. 2014. Impact of Oyster Farming on Rural Community Sustainability in North Vietnam. In S. Sandhu, S. McKenzie, & H. Harris (Eds.), *Linking local and global* sustainability (pp. 207–224). Dordrecht, Netherlands, Springer. <u>https://doi.org/10.1007/978-94-017-9008-6_13</u>
- Piyathilaka, P., Hettiarachchi, M., & Wanninayake, W. M. T. B. 2012. Growth and health status of cultured edible oyster, *Crassostrea madrasensis* (Preston) in the Panadura estuary, Sri Lanka. Journal of the National Science Foundation of Sri Lanka, 40. <u>https://doi.org/10.4038/jnsfsr.v40i3.4</u> <u>694</u>
- Pogoda, B., Buck, B. H., & Hagen, W. 2011. Growth performance and condition of oysters (*Crassostrea gigas* and *Ostrea*

edulis) farmed in an offshore environment (North Sea, Germany). *Aquaculture*, 319(3): 484–492.

- Richardson, C. A., Collis, S. A., Ekaratne, K., Dare, P., & Key, D. 1993. The age determination and growth rate of the European flat oyster, *Ostrea edulis*, in British waters determined from acetate peels of umbo growth lines. *ICES Journal of Marine Science*, 50(4): 493–500.
- Robert, R., Borel, M., Pichot, Y., & Trut, G. 1991. Growth and mortality of the European oyster *Ostrea edulis* in the Bay of Arcachon (France). *Aquatic Living Resources*, 4: 265–274.
- SPC. 2019. Fiji's Muanaira Womens Group sees promise in pilot mangrove oyster farms. Pacific Community. https://www.spc.int/updates/blog/201 9/08/fijis-muanaira-womens-groupsees-promise-in-pilot-mangroveoyster-farm
- Thomas, L. L., Allen, S. K., & Plough, L. v. 2019. The effect of aquaculture gear on the growth and shape of the oyster *Crassostrea virginica* during a "finishing period" in Chesapeake Bay, USA. *Aquaculture*, 508: 1–9. <u>https://doi.org/https://doi.org/10.1016</u> /j.aquaculture.2019.03.061
- Vereivalu, T. 1989. Advances in Tropical Aquaculture. In Actes de colloques Ifremer, Tahiti, French Polynesia, 20 Feb - 4 Mar 1989, n°9, chap. 3. https://archimer.ifremer.fr/doc/00000/ 1498/
- Yang, S. J. & Min, B. H. 2019. Sub-optimal or reduction in temperature and salinity decrease antioxidant activity and cellularity in the haemolymph of the Pacific abalone (*Haliotis discus* hannai). Fish and Shellfish Immunology, 84: 485-490.
- Yoo, S. K., & Ryu, H. Y. 1982. The growth of pacific oyster Crassostrea gigas transplanted into Ambong bay in Malaysia. Bulletin of the Korean Fisheries Society (Korea R.), 15(1): 42–46.

